



**CRISP**

# CaliPHR Training Guide

December 2017

7160 Columbia Gateway Drive, Suite. 230  
Columbia, MD 21046  
877.952.7477 | [info@crisphealth.org](mailto:info@crisphealth.org)  
[www.crisphealth.org](http://www.crisphealth.org)



## Section 2. CaliPHR Overview

---

### Topics:

1. Opening CaliPHR
2. CaliPHR Homepage
3. Importing Data
4. Generate Calculation Set
5. Primary Measure Screen



## Section 2.1 Opening CaliPHR

The screenshot shows the CRISP Unified Landing Page. The header contains the CRISP logo, the text 'Unified Landing Page', and navigation links: 'WELCOME', 'CALiPR', and 'CALiPR ADMIN'. On the right, there is a 'HELP' icon, the user name 'MARC FALCONE', and a '(SIGN OUT)' link. The main content area is titled 'CALiPR'. A blue instruction box with an upward-pointing arrow is positioned over the 'CALiPR' menu item, containing the text: '1. Click the CaliPHR menu option to open CaliPHR'. The browser's address bar at the bottom shows the URL 'https://calipdemo.aing.com/web/guest/calipr'.

CRISP Unified Landing Page

WELCOME CALiPR CALiPR ADMIN

HELP MARC FALCONE (SIGN OUT)

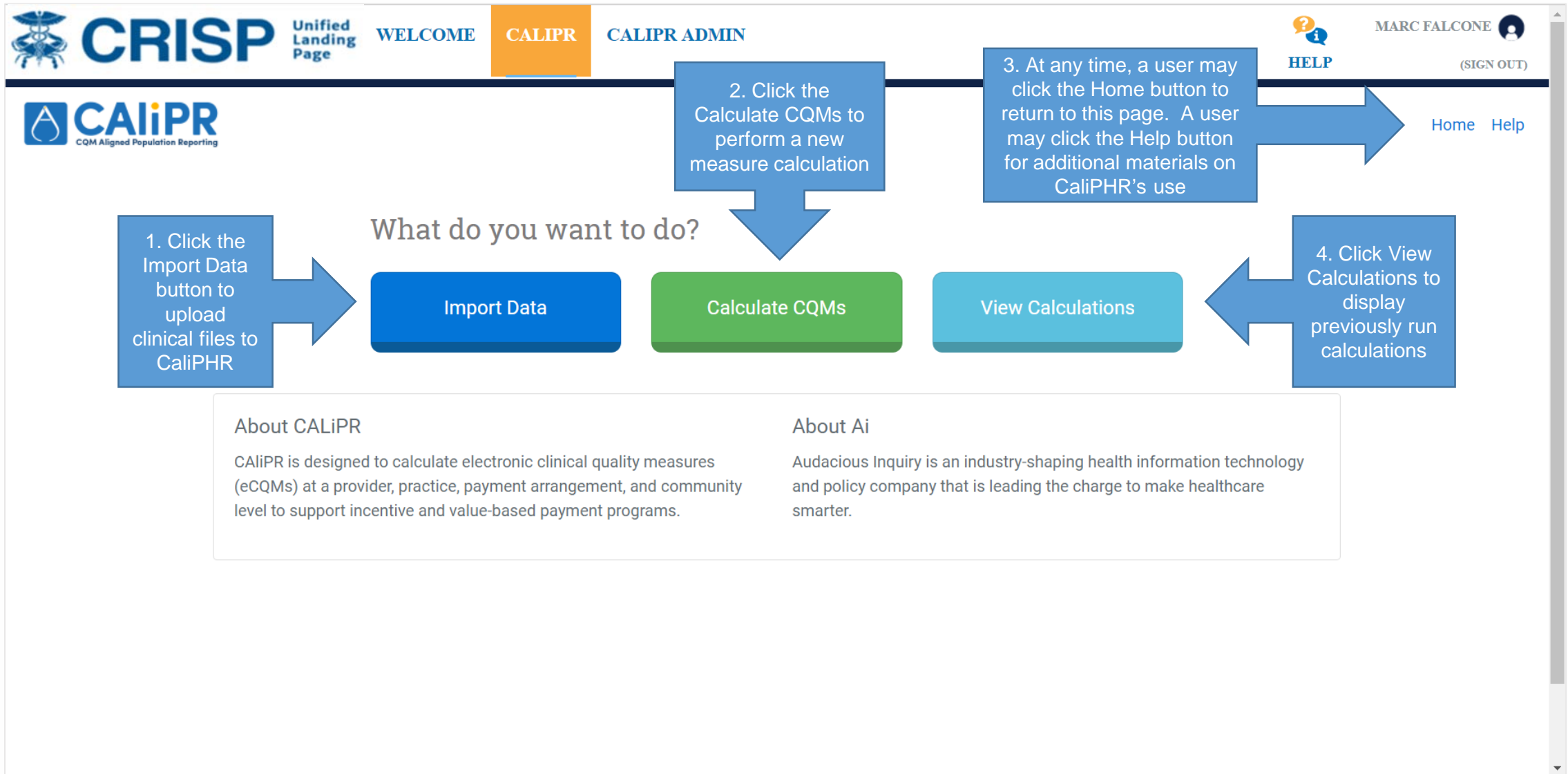
CALiPR

1. Click the CaliPHR menu option to open CaliPHR

https://calipdemo.aing.com/web/guest/calipr




## Section 2.2 CaliPHR Homepage






## 2.3 Importing Data


**CRISP** Unified Landing Page

WELCOME

CALIPR

CALIPR ADMIN

  
HELP

MARC FALCONE   
(SIGN OUT)

 **CALiPR**  
CQM Aligned Population Reporting

Home Help

### Clinical Document Importer

Choose File No file chosen

File size

The maximum file size limit is 50 MB

File type

XML clinical document or ZIP file with clinical documents.

C-CDA or QRDA CAT I documents supported only.

Upload Document Back

1. If a user has previously exported clinical data from their EHR, they may manually upload the files from their local computer into CaliPHR.

2. Files must be in either QRDA Category I or C-CDA format to be uploaded. The maximum file size limit is 50MB.

3. Select Upload Document once you chosen the correct file.



## 2.4.1 Generate Calculation Set

**CRISP** Unified Landing Page **WELCOME** **CALiPR** CALiPR ADMIN **HELP** MARC FALCONE (SIGN OUT)

**CALiPR** CQM Aligned Population Reporting

Home Help

### Generate Calculation Set

Organization: Select Choose organization(s)...

Select Parameter

Select parameters

☐ District Medical System  
☐ Western Health System

☒ All ☐ None

☐ Include HIE data


1. Once clicking on the Calculate CQMs button, a user is prompted to select their organization(s) from the drop down menu.

2. Select Done when complete.

About CALiPR  
CALiPR is designed to calculate CQMs (eCQMs) at a provider, practice, or system level to support incentive programs.




## 2.4.2 Generate Calculation Set (Continued)


**CRISP** Unified Landing Page

WELCOME


CALIPR

CALIPR ADMIN

 ?  
HELP

MARC FALCONE   
(SIGN OUT)

Home Help

 CALiPR  
CQM Aligned Population Reporting

### Generate Calculation Set

Organization  Western Health System

Select Period

Select Parameter

◀ Oct ▶ ◀ 2017 ▶

Sun	Mon	Tue	Wed	Thu	Fri	Sat
1	2	3	4	5	6	7
8	9	10	11	12	13	14
15	16	17	18	19	20	21
22	23	24	25	26	27	28
29	30	31	1	2	3	4
5	6	7	8	9	10	11

☐ Include HIE data

Calculate Cancel

1. Select the start and end dates for the reporting period that the user would like to run calculations for.



## 2.4.3 Generate Calculation Set (Continued)

**CRISP** Unified Landing Page WELCOME **CALIPR** CALIPR ADMIN HELP MARC FALCONE (SIGN OUT)

**CALIPR** CQM Aligned Population Reporting

Home Help

### Generate Calculation Set

Organization: Select Western Health System

Select Period: Oct 14, 2017 Nov 13, 2017

Practice Location: Search...

Select Parameter  
Practice Location  
**Provider name/NPI**  
Provider Type  
TIN

☐ Include HIE data

Calculate

1. From the parameter drop down menu, a user may select between the various parameter types that they would like to run a calculation for. A user has the ability to select any combination of parameters.

Tip: Selecting multiple parameters of the same type, expands the scope of the calculation. For example, selecting all practices essentially allows the calculation to be run at the organization level. While selecting multiple parameters of a different type, narrows the scope of the calculation. For example, selecting a provider and a practice site will only run calculations where that provider had an encounter at the selected practice site during the reporting period.





## 2.4.4 Generate Calculation Set (Continued)

**CRISP** Unified Landing Page **WELCOME** **CALIPR** CALIPR ADMIN **HELP** MARC FALCONE (SIGN OUT)

**CAIiPR** CQM Aligned Population Reporting

Home Help

### Generate Calculation Set

Organization: Select Western Health System

Select Period: Oct 14, 2017 Nov 13, 2017

Practice Location: Search...

Practice Location: GENERATOR FOR L...

- ☐ GENERATED FOR LOCATION 442 Neha Corner Ports - (Western Health System)
- ☒ GENERATED FOR LOCATION 504 Elisa Drive Trafficway - (Western Health System)
- ☒ GENERATED FOR LOCATION 62495 Arnoldo Meadows Key - (Western Health System)
- ☐ GENERATED FOR LOCATION 6408 Keenan View Island - (Western Health System)
- ☐ GENERATED FOR LOCATION 73835 Walter Course Well - (Western Health System)

☒ All ☐ None

☐ Include HIE data

**Calculate** **Cancel**

**Done**

1. Once a parameter type is selected in the drop down menu, a user may select from the list of possible parameters, or simply type the name of the specific parameter in the smart test box (as seen in the practice location example).

2. Select Done when complete



## 2.4.5 Generate Calculation Set (Continued)

**CRISP** Unified Landing Page **WELCOME** **CALIPR** CALIPR ADMIN **HELP** MARC FALCONE (SIGN OUT)

**CAIiPR** CQM Aligned Population Reporting

Home Help

### Generate Calculation Set

Organization: Select Western Health System

Select Period: Oct 15, 2017 Nov 14, 2017

TIN: Search...

Practice Location X  
GENERATED FOR L...

Practice Location X  
GENERATED FOR L...

Practice Location X  
GENERATED FOR L...

Provider name/NPI X  
Porter,Ralph

Provider name/NPI X  
Stanley,Shirley

TIN X  
TIN: 550911050

☒ Include HIE data

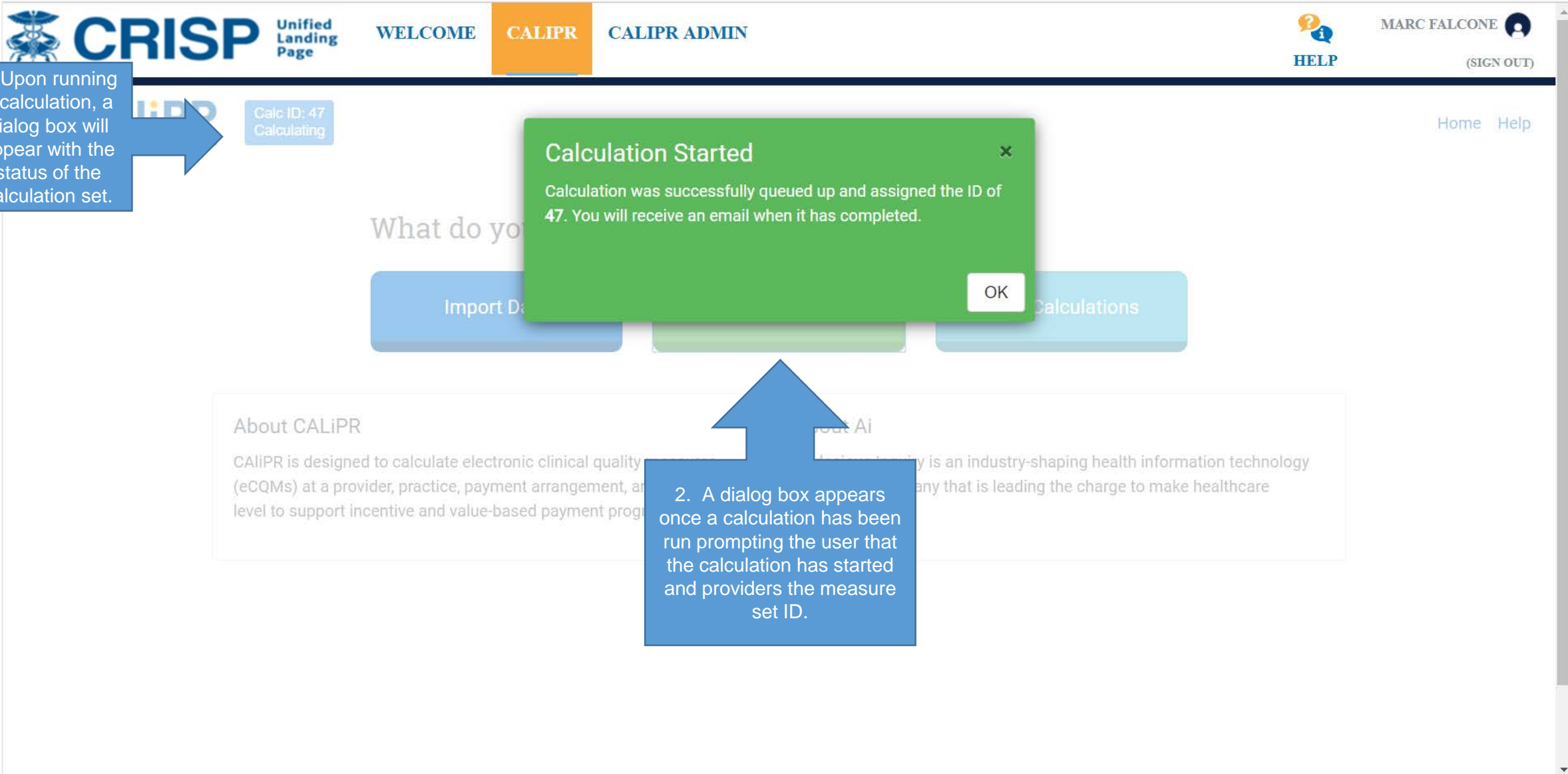
Calculate

1. Here a user has opted to selected multiple parameter types for the calculation set.

2. A user may check the Include HIE data box to include information on the patients in the calculation set from outside organizations that are connected to CalIPHR to improve performance and accuracy.

3. Click the Calculate button when ready to calculate the CQMs.

## 2.4.6 Generate Calculation (Continued)



The screenshot displays the CRISP Unified Landing Page with the CALiPR ADMIN section active. A green dialog box titled "Calculation Started" is centered on the screen, indicating that a calculation has been successfully queued and assigned ID 47. The dialog box includes an "OK" button. A blue callout box on the left explains that a dialog box will appear with the status of the calculation set. Another blue callout box at the bottom explains that a dialog box appears once a calculation has been run, prompting the user that the calculation has started and providing the measure set ID. The background interface includes navigation links like "WELCOME", "CALiPR", and "CALiPR ADMIN", as well as user information for "MARC FALCONE" and a "HELP" button.

1. Upon running a calculation, a dialog box will appear with the status of the calculation set.

**Calculation Started**


Calculation was successfully queued up and assigned the ID of 47. You will receive an email when it has completed.

OK

2. A dialog box appears once a calculation has been run prompting the user that the calculation has started and provides the measure set ID.



## 2.5.1 View Calculations


**CRISP**


Unified  
Landing  
Page

WELCOME

CALIPR

CALIPR ADMIN

**HELP**

MARC FALCONE 

(SIGN OUT)

**CALiPR**

CQM Aligned Population Reporting

Calc ID: 47  
View Now

Home Help

What do you want to do?

Import Data

Calculate CQMs

View Calculations

About CALiPR

CALiPR is designed to calculate electronic clinical quality measures (eCQMs) at a provider, practice, payment arrangement, and community level to support incentive and value-based payment programs.


About Ai

Audacious Inquiry is an industry leader in health information technology and policy comparison to make healthcare smarter.

1. Click on the View Calculations button to view all previously run CQM calculations.



# 2.5.2 View Calculations (Continued)





**CRISP**  
Unified  
Landing  
Page

WELCOME

CALIPR

CALIPR ADMIN

**HELP**

MARC FALCONE 

(SIGN OUT)



Calc ID: 47  
View Now

Home Help

1. In the Select Calculation Set dialog box, select your organization(s) from the drop down menu.

Organization

Select

Western Health System

☐ District Medical System

☒ Western Health System

☒ All ☐ None

Done


2. Select Done when finished.

Showing 1 calculation sets

Cancel




## 2.5.3 View Calculations (Continued)


**CRISP** Unified Landing Page


WELCOME

CALIPR

CALIPR ADMIN

  
HELP

MARC FALCONE   
(SIGN OUT)

CAIiPR  
CQM Aligned Population Reporting

Calc ID: 47  
View Now

Home Help

### Select Calculation Set

Organization  Western Health System

Reporting Period

Latest  
Sep 26, 2017 - Oct 26, 2017 (2 sets)  
Oct 01, 2017 - Oct 31, 2017 (1 set)  
Oct 03, 2017 - Nov 02, 2017 (1 set)  
Oct 16, 2017 - Nov 15, 2017 (1 set)  
Sep 13, 2017 - Oct 13, 2017 (1 set)  
Jan 01, 2015 - Dec 31, 2015 (2 sets)

Western Health System  
Western Health System

Practice Location GENERATED F...  
Practice Location GENERATED F...  
Practice Location GENERATED F...  
Practice Location GENERATED F...  
Practice Location GENERATED F...


Showing 2 calculation sets

Cancel

1. Select the reporting period set that you would like to view from the Reporting Period drop down menu.



# 2.5.4 View Calculations (Continued)




**CRISP**  
Unified  
Landing  
Page


[WELCOME](#)

[CALiPR](#)

[CALiPR ADMIN](#)

  
**HELP**

MARC FALCONE  
(SIGN OUT)



Calc ID: 47  
View Now

[Home](#) [Help](#)

Select Calculation Set

Organization

Select Western Health System

Time Period

Jan 01, 2015 - Dec 31, 2015 (2 sets)

Search

Search for...

Go to set

Reporting Period

Jan 01, 2015 - Dec 31, 2015

Calculated On (id: 6)

Sep 25, 2017

Western Health System

Go to set

Reporting Period

Jan 01, 2015 - Dec 31, 2015

Calculated On (id: 12)

Sep 26, 2017

Western Health System

Practice Location

GENERATED F...

Practice Location

GENERATED F...

Practice Location

GENERATED F...

Practice Location

GENERATED F...

Practice Location

GENERATED F...

Showing 2 calculation sets

Cancel

1. Select the calculation set that you'd like to view by clicking the Go to set button.



## 2.6.1 Primary Measure Screen

1. Click New to generate a new calculation. Click Previous to select previous calculations.

2. A user may search for a specific measure by name

3. The menu on the left-hand side of the screen contains all CaliPHR measures as they rollup to their respective National Quality Strategy (NQS) domains. Click on an NQS domain to select measures to display.

4. The list on the bottom left-hand side of the screen contains all parameters that were selected for the calculation. Using the scrollbar, a user may view all of them.

5. The reporting period and the date when the calculation was performed can be viewed here.

6. Select Home to return to the homepage and Help for help with CaliPHR.

Unified Landing Page WELCOME CALIPR CALIPR ADMIN

Calc ID: 47 View Now

New Previous

5 - Dec 31, 2015 (364 days)

Search...

- Communication and Care Coordination (0 selected)
- Community, Population and Public Health (0 selected)
- Effective Clinical Care (0 selected)
- Efficiency and Cost Reduction Use of Healthcare Resources
  - CMS129v6 Prostate Cancer: Avoidance of Overuse of Bone Scan for Staging Low Risk Prostate Cancer Patients
  - CMS154v5 Appropriate Treatment for Children with Upper Respiratory Infection (URI)
  - CMS146v5 Appropriate Testing for Children with Pharyngitis
  - CMS166v6 Use of Imaging Studies for Low Back Pain
- Patient Safety (0 selected)
- Person and Caregiver-Centered Experience Outcomes (0 selected)

Calculation Parameters

Locations

GENERATED FOR LOCATION 442 Neha Corner Ports - (Western Health System)

Home Help

HELP


MARC FALCONE (SIGN OUT)

Add Filter





# 2.6.2 Primary Measure Screen (Continued)


**CRISP**

Unified  
Landing  
Page

WELCOME

CALiPR

CALiPR ADMIN

**CALiPR**

CQM Aligned Population Reporting

Calc ID: 47  
View Now

HELP

MARC FALCONE

(SIGN OUT)

Home

Help

New

Previous

Calculated on: Sep 26, 2017  
Reporting period: Jan 01, 2015 - Dec 31, 2015 (364 days)

0 measures  
selected

Export

Add Filter

☒ Search...

Communication and Care Coordination  
(0 selected)

Com  
(2 select

Effec  
(5 select

Effici  
(0 select

Patie  
(1 select

Pers  
(0 select

Calculation Parameters

Providers

Locations

GENERATED FOR LOCATION 442 Neha Corner Ports -  
(Western Health System)

GENERATED FOR LOCATION 62495 Arnoldo Meadows Key -  
(Western Health System)

GENERATED FOR LOCATION 6408 Keenan View Island -  
(Western Health System)

GENERATED FOR LOCATION 73835 Walter Course Well -  
(Western Health System)

CMS117v5

Childhood Immunization Status

IPP = 7

Numerator: 2  
Denominator: 7

28%

No target set

CMS82v4

Maternal Depression Screening

IPP = 3

Numerator: 2  
Denominator: 3

66%

No target set

CMS160v5

Depression Utilization of the PHQ-9 Tool

IPP = 5

Numerator: 2  
Denominator: 5

40%

No target set

Exclusions = 1

Sep-Dec

Next >>

CMS125v5

Breast Cancer Screening

IPP = 10

Numerator: 2  
Denominator: 1

20%

No target set

Exclusions = 2

84 days

Next >>

CMS62v5

HIV/AIDS: Medical Visit

IPP = 8

Numerator: 6  
Denominator: 8

75%

No target set

CMS122v5

Diabetes

IPP = 6

No target set

CMS177v5

Child and Adolescent Major Depressive Disorder (...)

IPP = 4

Numerator: 1  
Denominator: 4

25%

No target set

CMS128v5

Anti-depressant Medic

IPP = 3

Numerator: 1  
Denominator: 3

33%

No target set

Exclusions = 1


1. Once selected, the measure results will display in the dashboard. Users may drag and drop to order them appropriately. Click X to remove a measure from the dashboard

2. Each measure box includes the measure ID, measure name, initial patient population (IPP), numerator value, denominator value, and exclusion values (if applicable).

3. Some measures are broken down by different stratifications. Click next to toggle through the stratifications.



# 2.6.3 Primary Measure Screen (Continued)


**CRISP**

Unified  
Landing  
Page

WELCOME

CALiPR


CALiPR ADMIN



HELP

MARC FALCONE

(SIGN OUT)



Calc ID: 47  
View Now

Home Help

New

Previous

Calculated on: Sep 26, 2017  
Reporting period: Jan 01, 2015 - Dec 31, 2015 (364 days)

0 measures selected

Export

Add Filter

☒ Search...

Communication and Care Coordination  
(0 selected)

Community, Population and Public Health  
(2 selected)

Effective Clinical Care  
(5 selected)

Efficiency and Cost Reduction Use of Healthcare Resources  
(0 selected)

Patient Safety  
(1 selected)

Person and Caregiver-Centered Experience Outcomes  
(0 selected)

Calculation Parameters

Providers

Locations

GENERATED FOR LOCATION 442 Neha Corner Ports -  
(Western Health System)

GENERATED FOR LOCATION 62495 Arnoldo Meadows Key -  
(Western Health System)

GENERATED FOR LOCATION 6408 Keenan View Island -  
(Western Health System)

GENERATED FOR LOCATION 73835 Walter Course Well -  
(Western Health System)

CMS117v5  
Childhood Immunization Status

IPP = 7

25 %

28%

Enter a percentage you would like to target

CMS82v4  
Maternal Depression Screening

IPP = 3

Numerator: 2  
Denominator: 3

Target: 50%

66%

CMS160v5 (3 stratifications)  
Depression Utilization of the PHQ-9 Tool

IPP = 5

Numerator: 2  
Denominator: 5

Target: 60%

40%

Exclusions = 1

Sep-Dec

Next >>

CMS125v5  
Breast Cancer Screening

IPP = 10

Numerator: 2  
Denominator: 10

No target set

20%

Exclusions = 2

CMS62v5  
HIV/AIDS: Medical

IPP = 6

Numerator: 1  
Denominator: 3

No target set

33%

Exclusions = 1

84 days

Next >>

CMS122v5  
Diabetes: Hemoglobin A1c (HbA1c)

IPP = 4

Numerator: 1  
Denominator: 3

No target set

33%

Exclusions = 1

CMS177v5  
Child and Adolescent Major Depres

IPP = 3

Numerator: 1  
Denominator: 3

No target set

33%

Exclusions = 1

CMS128v5 (2 stratifications)  
Anti-depressant Medication Management

IPP = 3

Numerator: 1  
Denominator: 3

No target set

33%

Exclusions = 1


1. By selecting Target Set in the right hand corner of the dialog box, a user may create a measure target to measure against.

2. Green indicates that the target/goal is being met.

3. Red indicates that the target/goal is not being met.



# 2.6.4 Primary Measure Screen (Continued)




CRISP

Unified Landing Page

WELCOME

CALIPR

CALIPR ADMIN



Calc ID: 47  
View Now

Home

Help

New

Previous

Calculated on: Sep 26, 2017  
Reporting period: Jan 01, 2015 - Dec 31, 2015 (364 days)

0 measures

Export

Add Filter

☒ Search...

Communication and Care Coordination  
(0 selected)

Community, Population and Public Health  
(2 selected)

Effective Clinical Care  
(5 selected)

Efficiency and Cost Reduction Use of Healthcare Resources  
(0 selected)

Patient Safety  
(1 selected)

Person and Caregiver-Centered Experience Outcomes  
(0 selected)

Calculation Parameters

Providers

Locations

GENERATED FOR LOCATION 442 Neha Corner Ports -  
(Western Health System)

GENERATED FOR LOCATION 62495 Arnoldo Meadows Key -  
(Western Health System)

GENERATED FOR LOCATION 6408 Keenan View Island -  
(Western Health System)

GENERATED FOR LOCATION 73835 Walter Course Well -  
(Western Health System)

Filter By

Patient Age: 1-60

CMS117v5  
Childhood Immunization Status

IPP = 7

Numerator: 2  
Denominator: 7

Target: 25%

28%

CMS160v5  
Depression Utilization

IPP = 5

Numerator: 2  
Denominator: 5

Target: 60%

40%

Exclusions = 1

Sep-Dec

Next >>

CMS125v5  
St Cancer Screening

IPP = 6

Numerator: 2  
Denominator: 6

33%

Exclusions = 2

CMS62v5  
HIV/AIDS: Medical Visit

IPP = 8

Numerator: 6  
Denominator: 8

No target set

75%

CMS122v5  
Diabetes: Hemoglobin A1c (HbA1c) Poor Control ...

IPP = 3

Numerator: 2  
Denominator: 3

No target set

66%

CMS177v5  
Child and Adolescent Major Depressive Disorder (...)

IPP = 4

Numerator: 1  
Denominator: 4

No target set

25%

Exclusions = 1

CMS128v5  
Anti-depressant Medication Management

IPP = 3

Numerator: 1  
Denominator: 3

No target set

33%


Exclusions = 1

1. The Filter By box indicates that a filter has been applied to the calculation results. In this case, the user has filtered by the age range of 1-60.

2. A user may select from the Add Filter drop down menu the filters that they would like to add to the results.



# 2.6.5 Primary Measure Screen (Continued)



CRISP

Unified Landing Page


WELCOME

CALIPR

CALIPR ADMIN

RC FALCONE

(SIGN OUT)



Calc ID: 47  
View Now

Home Help

New Previous

Calculated on: Sep 26, 2017  
Reporting period: Jan 01, 2015 - Dec 31, 2015 (364 days)

3 measures selected

Export Add Filter

Search...

Communication and Care Coordination  
(0 selected)

Community, Population and Public Health  
(2 selected)

Effective Clinical Care  
(5 selected)

Efficiency and Cost Reduction Use of Healthcare Resources  
(0 selected)

Patient Safety  
(1 selected)

Person and Caregiver-Centered Experience Outcomes  
(0 selected)

Filter By

Patient Age: 1-60

CMS117v5

Childhood Immunization Status

IPP = 7

Numerator: 2  
Denominator: 3

66%

CMS82v4

Maternal Depression Screening

IPP = 3

Numerator: 2  
Denominator: 3

66%

CMS125v5

Breast Cancer Screening

IPP = 6

Numerator: 2  
Denominator: 6

33%

CMS62v5

HIV/AIDS: Medical Visit

IPP = 8

Numerator: 6  
Denominator: 8

75%

CMS122v5

Diabetes: Hemoglobin A1c (HbA1c) Poor Control ...

IPP = 3

Numerator: 2  
Denominator: 3

66%

CMS177v5

Child and Adolescent Major Depressive Disorder (...)

IPP = 4

Numerator: 1  
Denominator: 4

25%

CMS128v5

Anti-depressant Medication Management

IPP = 3


Numerator: 1  
Denominator: 3

33%

1. To export measure results, simply check the box in the right hand corner of a measure dialog box.

2. A user may select all measures, or de-select the measures already chosen.

3. Click Export when finished selecting measures.



CRISP

Unified Landing Page


WELCOME

CALIPR

CALIPR ADMIN

RC FALCONE

(SIGN OUT)



Calc ID: 47  
View Now

Home Help

New Previous

Calculated on: Sep 26, 2017  
Reporting period: Jan 01, 2015 - Dec 31, 2015 (364 days)

3 measures selected

Export Add Filter

Search...

Communication and Care Coordination  
(0 selected)

Community, Population and Public Health  
(2 selected)

Effective Clinical Care  
(5 selected)

Efficiency and Cost Reduction Use of Healthcare Resources  
(0 selected)

Patient Safety  
(1 selected)

Person and Caregiver-Centered Experience Outcomes  
(0 selected)

Filter By

Patient Age: 1-60

CMS117v5

Childhood Immunization Status

IPP = 7

Numerator: 2  
Denominator: 3

66%

CMS82v4

Maternal Depression Screening

IPP = 3

Numerator: 2  
Denominator: 3

66%

CMS125v5

Breast Cancer Screening

IPP = 6

Numerator: 2  
Denominator: 6

33%

CMS62v5

HIV/AIDS: Medical Visit

IPP = 8

Numerator: 6  
Denominator: 8

75%

CMS122v5

Diabetes: Hemoglobin A1c (HbA1c) Poor Control ...

IPP = 3

Numerator: 2  
Denominator: 3

66%

CMS177v5

Child and Adolescent Major Depressive Disorder (...)

IPP = 4

Numerator: 1  
Denominator: 4

25%

CMS128v5

Anti-depressant Medication Management

IPP = 3

Numerator: 1  
Denominator: 3

33%

1. To export measure results, simply check the box in the right hand corner of a measure dialog box.

2. A user may select all measures, or de-select the measures already chosen.

3. Click Export when finished selecting measures.



## 2.6.6 Primary Measure Screen (Continued)

**CRISP** Unified Landing Page WELCOME **CALiPR** CALiPR ADMIN HELP MARC FALCONE (SIGN OUT)

**CALiPR** CQM Aligned Population Reporting Calc ID: 47 View Now

New Previous

3 measures selected Export Add Filter

Home Help

1. The list of measures selected for exportation will be listed in the Export CQMs dialog box.

**Export CQMs**

Export

Selected Measures for Export

- CMS117v5: Childhood Immunization Status
- CMS82v4: Maternal Depression Screening
- CMS122v5: Diabetes: Hemoglobin A1c (HbA1c) Poor Control (> 9%)

Export QRDA I (ZIP) Export QRDA III (XML) Close

2. Select Export QRDA I (ZIP) to export the patient-level clinical data (PHI) in machine-readable format.

3. Select Close to cancel exporting.

4. Select Export QRDA III (XML) to export summary reporting data in machine-readable format.

Calculation Parameters

Providers

Locations

- GENERATED FOR LOCATION 442 Neha Corner Ports - (Western Health System)
- GENERATED FOR LOCATION 62495 Arnoldo Meadows Key - (Western Health System)
- GENERATED FOR LOCATION 6408 Keenan View Island - (Western Health System)
- GENERATED FOR LOCATION 73835 Walter Course Well - (Western Health System)

**CMS62v5** HIV/AIDS: Medical Visit IPP = 8 No target set 75%


**CMS177v5** Child and Adolescent Diabetes IPP = 4

**CMS128v5** (2 stratifications) Anti-depressant Medication Management IPP = 3 Numerator: 1 Denominator: 3 Exclusions = 1 33%





# 2.7.1 Measure Detail Screen




CRISP

Unified  
Landing  
Page


WELCOME

CALIPR


CALIPR ADMIN



HELP

MARC FALCONE 

(SIGN OUT)



Calc ID: 47  
View Now

Home Help

New

Previous

Calculated on: Sep 26, 2017  
Reporting period: Jan 01, 2015 - Dec 31, 2015 (364 days)

0 measures  
selected

Export

Add Filter

☒ Search...

Communication and Care Coordination  
(0 selected)

Community, Population and Public Health  
(2 selected)

Effective Clinical Care  
(5 selected)

Efficiency and Cost Reduction Use of Healthcare Resources  
(0 selected)

Patient Safety  
(1 selected)

Person and Caregiver-Centered Experience Outcomes  
(0 selected)

Calculation Parameters

Providers

Locations

GENERATED FOR LOCATION 442 Neha Corner Ports -  
(Western Health System)

GENERATED FOR LOCATION 62495 Arnoldo Meadows Key -  
(Western Health System)

GENERATED FOR LOCATION 6408 Keenan View Island -  
(Western Health System)

GENERATED FOR LOCATION 73835 Walter Course Well -  
(Western Health System)

CMS117v5  
Childhood Immunization Status

IPP = 7

Numerator: 2  
Denominator: 7

Target: 25%

28%

CMS82v4  
Maternal Depression Screening

IPP = 2

Numerator: 2  
Denominator: 3

Target: 50%

66%

CMS160v5 (3 stratifications)  
Depression Utilization of the PHQ-9 Tool

IPP = 5

Numerator: 2  
Denominator: 5

Target: 60%

40%

Exclusions = 1

Sep-Dec

Next >>

CMS125v5  
Breast Cancer Screening

IPP = 10

Numerator: 2  
Denominator: 10

No target set

20%

Exclusions = 2

CMS62v5  
HIV/AIDS: Medical Visit

IPP = 8

Numerator: 6  
Denominator: 8

No target set

75%

CMS177v5  
Child and Adolescent Major Depressive Disorder (...)

IPP = 4

Numerator: 1  
Denominator: 4

No target set

25%

84 days

Next >>

CMS128v5 (2 stratifications)  
Anti-depressant Medication Management

IPP = 3

Numerator: 1  
Denominator: 3

No target set


33%

Exclusions = 1

1. Click on a measure ID  
to review more information  
and details on a given  
measure.



# 2.7.2 Measure Detail Screen (Continued)




CRISP

Unified Landing Page

WELCOME

CALIPR

CALIPR ADMIN



Calc ID: 47  
View Now

Home

Help

CMS82v4

Maternal Depression Screening

Sub-measure Title

None

Description

The percentage of children who turned 6 months of age during the measurement year, who had a face-to-face visit between the clinician and the child during child's first 6 months, and who had a maternal depression screening for the mother at least once between 0 and 6 months of life.  
[Read less](#)

Guidance

The eMeasure specifies only patient's (baby) chart, looking for the newly allocated SNOMED codes that allow providers to record the screening and treatment of the mother, but the endorsed measure relies on notes from the patient's and mother's charts.  
[Read less](#)

Stratification

None

Initial Population 3

Numerator 2

Denominator 3

Exclusions 0

Exceptions 0

Care Gaps 1

Initial Population Criteria:

Children with a visit who turned 6 months of age in the measurement period.

1. Include in this screen is a description of the measure, guidance, and stratification information if applicable.

4. Click Return to return to the Primary Measure Screen

Return

2. Additionally, the IPP, Numerator, Denominator, Exclusions, and Exception definition and values.

3. Click Show Sensitive Data to display patient lists.

Show Sensitive Data

Numerator: 2


Denominator: 3

Target: 50%

66%



# 2.7.3 Measure Detail Screen (Continued)




CRISP

Unified Landing Page

WELCOME

CALIPR

CALIPR ADMIN



HELP

MARC FALCONE

(SIGN OUT)

CMS82v4

Maternal Depression Screening

Sub-measure Title

None

Description

The percentage of children who turned 6 months of age during the measurement year, who had a face-to-face visit between the clinician and the child during child's first 6 months, and who had a maternal depression screening for the mother at least once between 0 and 6 months of life.  
[Read less](#)

Guidance

The eMeasure specifies only patient's (baby) chart, looking for the newly allocated SNOMED codes that allow providers to record the screening and treatment of mother, but the endorsed measure relies on notes from the patient's and mother's charts.  
[Read less](#)

IPP = 3

Target: 50%

Numerator: 2

Denominator: 3

66%

1. Listed are the patients that meet the measure criteria, whether it's the IPP, Numerator, or Denominator.

Initial Population

Numerator 2

Denominator 3

Exclusions 0

Exceptions 0

Care Gaps 1

2. Select the Care Gaps tab to view patients that don't meet the Numerator criteria.

Denominator Criteria:


Equals Initial Population

Last Name	First Name	Gender	DOB
Cowell	Kenny	M	May 16, 2015
Kelly	Samaira	F	Nov 01, 2014
Mcgee	Viola	F	Nov 01, 2014





# 2.7.4 Measure Detail Screen (Continued)




CRISP

Unified Landing Page


WELCOME

CALIPR

CALIPR ADMIN



HELP

MARC FALCONE

(SIGN OUT)

CMS82v4

Maternal Depression Screening

[Return](#)

Sub-measure Title

None

Description

The percentage of children who turned 6 months of age during the measurement year, who had a face-to-face visit between the clinician and the child during child's first 6 months, and who had a maternal depression screening for the mother at least once between 0 and 6 months of life.  
[Read less](#)

Guidance

The eMeasure specifies only patient's (baby) chart, looking for the newly allocated SNOMED codes that allow providers to record the screening and treatment of the mother, but the endorsed measure relies on notes from the patient's and mother's charts.  
[Read less](#)

Stratification

None

Initial Population 3

Numerator 2

Denominator 3

Exclusions 0

Exceptions 0

Care Gaps 1

Care Gaps:

Those patients who do not meet numerator criteria

Last Name	First Name	Gender	DOB
Kelly	Samaira	F	Nov 01, 2014

IPP = 3

Target: 50%

Numerator: 2

Denominator: 3

66%

1. The Care Gap patient list is an actionable list that can drive quality improvement initiatives. In this case, this patient needs to be scheduled for maternal depression screening.



Thank you!

---