

## CEND & Population Explorer Overview

7160 Columbia Gateway Drive, Suite 100 Columbia, MD 21046 877.952.7477 | info@crisphealth.org www.crisphealth.org



- Background
- Population Explorer Demo
- Q&A

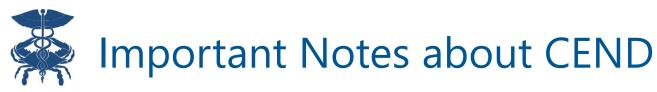


- Starting this week, your organization will no longer have access to the Encounter Notification System (ENS) and PROMPT tools. Instead, you will now use the CRISP Event Notification Delivery (CEND) system or Population
- CEND links ADTs and other data to your organization's patient panels, delivering diverse alerts.
- Operated internally, CEND ensures timely troubleshooting and ongoing enhancements, enhancing our ability to deliver accurate notifications.



Population Explorer is integrated directly into the CRISP Portal, enabling users to view, filter, and export CEND generated notifications. It also allows seamless access to patient data in the Clinical Information tool.

<b>CRISP</b>				Connectir	ng <b>Providers v</b>	vith Technology to Im	prove Patient Care	
© CRISP. All Rights Reserved.			AWY HIE ADMIN(S	) SEND FEEDBAC		T UPDATES		🕩 LOGOUT
🗥 НОМЕ					Search Applications	s & Reports		хQ
This query portal is for authorized use only. By using this sys uses a privacy monitoring tool to ensure all users are adhere							ere to review the policies a	nd procedure. CRISP MI
Q Patient Search	Search Results					\$	Population Explorer	
First Name *	First Name Last Name	Date of Birth	Gender Address		Match Score	View P DC De	anel mo Panel 1 (DC_CEND_DE	M01) 👻
Date of Birth * 🛗 Gender 👻	No records found						🗴 Downloa	ad
SSN						Enco	ONE_DEMO, MARGARET unter Type: <b>Outpatient</b> t Time: <b>2024-02-29 14:56</b>	DOB: 1942-06-01 Gender: Female
Reset         Search           Your Dashboard         For applications requiring pati	ient context, please start by using the Patie	ent Search interface	above.			Enco	ONE_DEMO, MARGARET unter Type: <b>Outpatient</b> t Time: <b>2024-02-29 14:56</b>	DOB: 1942-06-01 Gender: Female
						Enco	VE_DEMO, YVETTE unter Type: Inpatient t Time: 2024-02-29 09:14	DOB: 1935-06-01 Gender: Female
HIE Admin Tool CRISP Role Manag	ger Reports	Medis	solv	2023 eCQMs Develop	ment		VE_DEMO, YVETTE unter Type: Inpatient	DOB: 1935-06-01 Gender: Female



- Notification delivery via Doc Halo & CRISP Direct will NOT be supported under CEND
  - Current ADT & Notification Bulk files integrations via Service Level SFTP, MFT, & EMR will continue to be supported
- COVID Lab messages will **NOT** be supported under CEND
  - Specific disease related Smart alerts will still be available



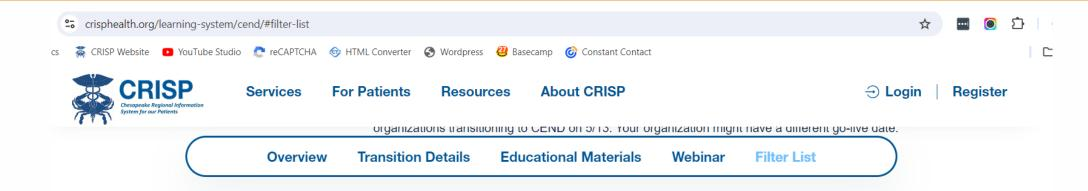
## Important Notes about Population Explorer

- Encounter View: In Population Explorer, all related patient events will be consolidated into a single encounter line item. Unlike PROMPT, which displays separate lines for admission, transfer, and discharge, Population Explorer shows one complete encounter with the patient's latest status.
- Filters saved in ENS PROMPT will not automatically transfer to Population Explorer
- In Population Explorer, all Smart Alerts will be available, but they will only include results from August 30th, 2024, onward (no data from before August 30th will be included).
- Terminology Update: "Smart Alerts" will be renamed "Intelligent Notifications" moving forward.



- Review <u>this filter comparison guide</u> to understand any potential changes between the systems
- Attend a webinar to familiarize yourself with the new user interface or review our Population Explorer <u>User Guide & One</u> <u>Pager & Webpage</u>. Share these materials with staff.
- If your organization uses DIRECT or Halo for receiving ENS notifications, it's crucial to rethink your workflows, as the push capabilities of these systems will no longer be available.





<u>New with this</u> <u>Release</u>	Population Explorer <u>Filter</u>	<u>Filter Type</u>	<u>Filter Name in ENS</u> <u>PROMPT</u>
NEW	ACO*	Text Field	ACO
	Admit Date/Time	Date Field	Admit Date
	Admit Source	Text Field	Admit Source
	Care Manager	Text Field	Care Manager
	Care Manager Email	Text Field	Care Manager Email
	Care Program*	Text Field	Care Program Name
NEW	Date of Birth	Date Field	Date of Birth
	Death Indicator	Yes/No	Death Indicator
	Diagnosis Code	Text Field	Diagnosis Code



- Widget view within home page of CRISP Portal
- Encounter Based Notifications
- Status Tracking
- Launching into Patient Record from Population Explorer
- Export All to CSV or Export Single Patient Encounter(s) to CSV or PDF



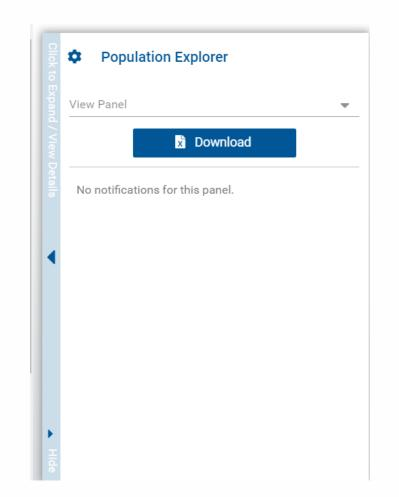
Population Explorer		View Panel DC Demo Panel 1 (DC_CEND_DEMO1)	x Export		Quid	k Filter	
					Type to select		~
DETAIL TABLE						0	APPLY
			Export				
	42-06-01	E Follow-Up Status		^			
Encounter Type: Outpatient Gender Event Time: 2024-02-29 14:56	r: Female	Follow-Up Status: Complete		1			
- ,	942-06-01 r: Female	Last Modified: 2024-05-03T11:29:53.926304 By: joi.perry@crisphealth.org					
Event Time: 2024-02-29 14:56	_	Patient Demographics					
	935-06-01	First Name:	MARGARET				
Encounter Type: Inpatient Gender Event Time: 2024-02-29 09:14	r: Female	Last Name:	MALONE_DEMO				
		Gender:	Female				
- ,	935-06-01 r: Female	Address:	25 RIBBON ST, CHEVY CHASE, MD, 20815		Save	d Filters	
Event Time: 2024-02-29 05:37	-	Date of Birth:	1942-06-01		Type to select		Load
« < <u>1 of 2</u> 3	>	Home Phone:		•	Clear Filters	Save Curre	nt Filter

\*All Test Patient Data



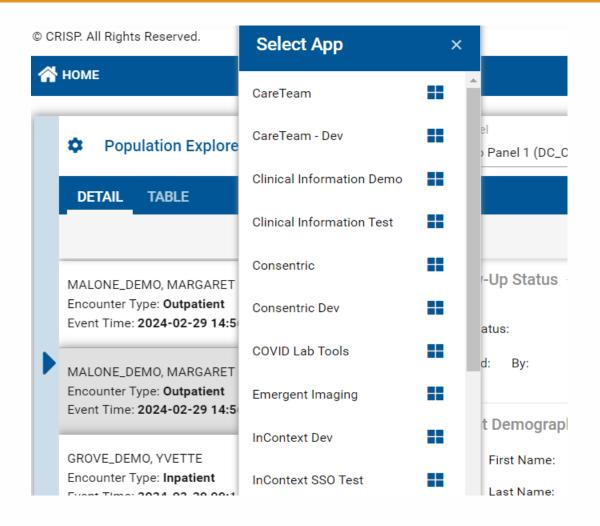
#### **Population Explorer Guide - Panel Selection**

To choose a panel, use the drop-down menu labeled 'View Panel' at the top of the pane. All your available panels will be listed here. The pane will then display encounter notifications for the selected panel. Notification updates are fetched every twenty minutes, with new notifications appearing automatically at the top of the pane. Twenty-five notifications load at a time; simply scroll down to load more. If no notifications are available, a 'No data to display' message will show. If there are new notifications in a panel you're not viewing, a small red icon appears in the upper-right corner. To download the current list of notifications, click the 'Download' button below the panel selection dropdown menu.



# Population Explorer Guide – Patient Record/Other App Launching

When right clicking on a patient within the expanded or collapsed view, you're able to link back to their clinical information available in the portal.



## Population Explorer Guide – Expanded View

Population Explorer		View Panel DC Demo Panel 1 (DC_CEND_DEMO1)	🚽 🔀 Expor	t		ick Filter	
DETAIL TABLE					Type to select	6	APPLY
			Expor	t			
MALONE_DEMO, MARGARET	DOB: 1942-06-01 Gender: Female	Follow-Up Status					
Encounter Type: Outpatient Event Time: 2024-02-29 14:56	Gender: Female	Follow-Up Status: Complete		1			
MA_ONE_DEMO, MARGARET	DOB: 1942-06-01 Gender: Female	Last Modified: 2024-05-03T11:29:53.926304 By: joi.perry@crisphealth.org					
Event Time: 2024-02-29 14:56		Patient Demographics					
GR VE_DEMO, YVETTE	DOB: 1935-06-01	First Name:	MARGARET				
Encounter Type: Inpatient Event Time: 2024-02-29 09:14	Gender: Female	Last Name:	MALONE_DEMO				
-		Gender:	Female				
GROVE_DEMO, YVETTE Encounter Type: Inpatient	DOB: 1935-06-01 Gender: Female	Address:	25 RIBBON ST, CHEVY CHASE, MD, 20815		Sav	ed Filters	
Event Time: 2024-02-29 05:37	-	Date of Birth:	1942-06-01		Type to select	Ψ	Load
K K 1 of 23	3 > »	Home Phone:		•	Clear Filters	Save Curr	rent Filter

Using the arrows on the side of population explorer you can expand or collapse the view. The expanded displays more about the patient, so you'll be able to see their demographics, encounter details, and follow up status.

## Population Explorer Guide – Follow Up Status

Follow-Up Status	
Follow-Up Status: Complete	
Last Modified: 2024-05-03T11:29:53.926304 By: joi.perry@crisphealth.org	

Users can use the follow up status drop-down value to provide updates to other users of your panel to reflect resolving each notification. A full history of changes to the follow up status can be seen by scrolling.

Follow-Up Status History							
1 011011	show op status history						
	Updated Date	Updated By	Status				
	05/03/2024	joi.perry@crisphealth.org	In Progress				
	04/24/2024	anishpk+admin@hmetrix.com	Not Started				

Options:

Not Started	-
In Progress	•
Complete	-



Patient D	emographics		
Fi	rst Name:	MARGARET	
La	ast Name:	MALONE_DEMO	
Ge	ender:	Female	
Ad	ddress:	25 RIBBON ST, CHEVY CHASE, MD, 20815	
Da	ate of Birth:	1942-06-01	
H	ome Phone:		
W	ork Phone:		

## Population Explorer Guide – Selected Encounter Details

Selected Encounter Deta	ails —	
Admit Date / Time:	2024-02-29 14:55	
Event Date / Time:	2024-02-29 14:56	
Admit Source:	RP	In Population Explorer, all
Care Manager:		related patient events will be
Care Manager Email		consolidated into a single
Care Program:		encounter line item.
Discharge Date:		
Discharge Dispositio	n:	
Discharge To Locatio	on:	
Insurance Type:	AARP HEALTHCARE OPTIONS MEDICARE SUPPLEMENT Supplemental Policy	
Encounter Type:	Outpatient	
Patient Class:	0	
Patient Complaint:	XR	
Point of Care:	Medstar Surgery Center At Lafayette	
Primary Diagnosis C	ode:	
Primary Diagnosis D	escription:	



Diagnosis Details						
a blugho						
	Diagnosis Code	Diagnosis Description				
	110	Essential primary hypertension				
	E03.9	Hypothyroidism, unspecified				



### Population Explorer Guide – Encounter History

GROVE_DEMO, YVETTE	DOB: 1935-06-01
Encounter Type: Inpatient	Gender: Female
Event Time: 2024-02-29 09:14	
GROVE_DEMO, YVETTE	DOB: 1935-06-01
Encounter Type: Inpatient	Gender: Female
Event Time: 2024-02-29 05:37	
GROVE_DEMO, YVETTE	DOB: 1935-06-01
Encounter Type: Inpatient	Gender: Female
Event Time: 2024-01-08 13:41	
GROVE_DEMO, YVETTE	DOB: 1935-06-01
Encounter Type: Inpatient	Gender: Female

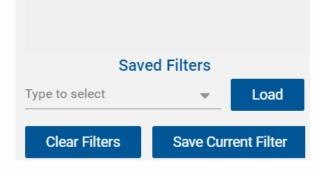
In Encounter History, you will be able to see encounter history dating back to the last six months



#### Available Filters

Admit Date / Time	Discharge Disposition	Patient Complaint	Type to select	
Admit Source	Discharge To Location	Patient Name		
Care Manager	Insurance Type	Point of Care		
Care Manager Email	Encounter Date	Primary Diagnosis Codes		
Care Program	Encounter Type	Primary Diagnosis Description		
Death Indicator	Facility Type	Provider		
Diagnosis Codes	Follow up Status			
Diagnosis Description	MRN			
Discharge Date / Time	Patient Class			

You can create, manage, save, and apply filters to the notification list using the 'Quick Filter' bar on the right-hand side of the screen. To add a new filter, click on 'type to select', then select the desired filter criteria and click the plus icon to apply the filter. The current list of notifications will then be automatically filtered based on the chosen criteria. You can apply multiple filters; all filters are applied as 'AND' criteria.



**Quick Filter** 



### Population Explorer Guide – Filters

- To remove a previously applied filter criteria, go to the list of current filters and click the Delete (minus) icon next to the filter you want to remove.
- To clear all current filters, click the 'Clear Filters' button in the bottom left corner of the Quick Filter pane. This action removes all current filters but doesn't change or delete any previously saved filters.
- To save the current set of filters for future use, click the 'Save Current Filter' button in the bottom right corner of the Quick Filter pane.
- To apply a previously saved filter, select it from the 'Saved Filters' dropdown and click Apply. The criteria from the saved filter will then appear in the 'Current Filters' list. Note that this will override any filters currently in place.

Encounter Date		
Filter Value: After 02/25/2024	∽ 4	APPLY
Encounter Dat	e : After 02/25/2	024
	Saved Filters	
Type to select	Saved Filters	Load



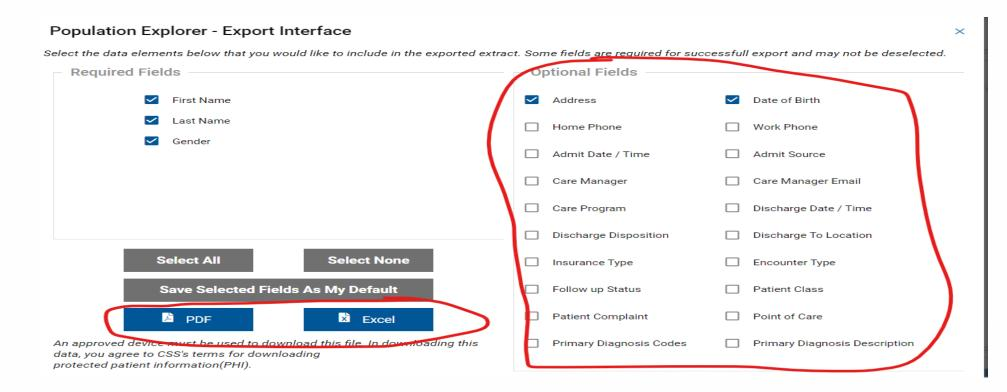
Population Explorer           DETAIL         TABLE	View Panel DC Demo Panel 1 (DC_CEND_DEMO1) 	Export	The top 'Export' button allows for
MALONE_DEMO, MARGARET DOB: 1942-06-0		Export	export of all encounters associated to the
Encounter Type: <b>Outpatient</b> Gender: Fema Event Time: <b>2024-02-29 14:56</b>	Follow-Up Status:	The bottom 'Export'	selected panel.
MALONE_DEMO, MARGARET DOB: 1942-06-0 Encounter Type: <b>Outpatient</b> Gender: Fema Event Time: <b>2024-02-29 14:56</b>		button allows for export of the	Only export to CSV is available for all
GROVE_DEMO, YVETTE DOB: 1935-06-0	in or Humo.	selected patients	encounters
Encounter Type: Inpatient Gender: Fema Event Time: 2024-02-29 09:14	le Last Name: Gender:	encounter. PDF & CSV options are	
GROVE_DEMO, YVETTE DOB: 1935-06-0 Encounter Type: <b>Inpatient</b> Gender: Fema	Address:	available for a	
Event Time: 2024-02-29 05:37	Date of Birth:	single patient.	



Population Explorer		View Panel DC Demo Panel 1 (DC_CEND_DEMO1)	📓 Export	
DETAIL TABLE		Notice and Acknowledgement: Exporting PHI ×		Type t
ALONE_DEMO, MARGARET counter Type: <b>Outpatient</b> ent Time: <b>2024-02-29 14:56</b>	DOB: 1942-06-01 Gender: Female	You are about to download a file containing privileged, confidential, and/or protected health information (PHI) that may be subject to protection under the law, including the Health Insurance Portability and Accountability Act of 1996, as amended (HIPAA). By clicking the 'Download' button, you are stating that you are authorized to view the information in this file. An audit record will be saved with the information below.	Export	
ALONE_DEMO, MARGARET counter Type: <b>Outpatient</b> ent Time: <b>2024-02-29 14:56</b>	DOB: 1942-06-01 Gender: Female	Last Modi Note: If you are a systems administrator, remember that downloading this file to your personal device is not allowed. You must use an approved device to download this file.		
OVE_DEMO, YVETTE counter Type: Inpatient ent Time: 2024-02-29 09:14	DOB: 1935-06-01 Gender: Female	ACCEPT AND CONTINUE CANCEL		
OVE_DEMO, YVETTE counter Type: <b>Inpatient</b>	DOB: 1935-06-01 Gender: Female	Gender: Address:		

Read and accept Notice and Acknowledgement for Exporting PHI





Choose the optional fields you want to include in the export. You can also save the selected fields as your Default export settings by clicking 'Save Selected Fields as my Default'. Please note that PDF printing is only available for a single patient selection, not for exporting a whole panel.

## Population Explorer Guide – Data Exports

4 5 < >

		SP																	
	Рор	ulatio	on Explo	rer - En	counter	Details						PDI	= Ex	oor	t				
L .		MALONE 1942-06-0	_DEMO, MARG	ARET		Gende	er : Female							10 0 1	-				
	Patient Demograph First Name: MARGARET Last Name: MALONE_DEM Gender: Female Address: 25 RIBBON ST, C Date of Birth: 1942-06-01	NO	ASE, MD, 20815																
	Selected Encounte	er Detail	ls:																
	Diagnosis Code		Diag	nosis Descrip	tion														
	Encounter History																		
	First Name Last Nam MARGARET MALONE MARGARET MALONE MARGARET MALONE MARGARET MALONE MARGARET MALONE MARGARET MALONE MARGARET MALONE	_DEMO _DEMO _DEMO _DEMO _DEMO _DEMO	DOB           06/01/1942 00:00           06/01/1942 00:00           06/01/1942 00:00           06/01/1942 00:00           06/01/1942 00:00           06/01/1942 00:00           06/01/1942 00:00           06/01/1942 00:00           06/01/1942 00:00	D:00         Femal           D:00         Femal	Outpatient     Outpatient     Outpatient     Outpatient     Outpatient     Outpatient     Outpatient     Outpatient     Outpatient     Outpatient	02/29/202 02/29/202 02/27/202 02/18/202 02/10/202 02/10/202 02/10/202	4 14:56:00 4 14:56:00 4 03:42:44 4 08:27:47 4 03:41:47 4 03:41:47 4 15:00:12			neip Aciobat	Conditional Form	atting ~ 🛛 🖂	Insert 👻	Σ ~ Α	T O		3		1
				Paste 🗳		~   III ~   💁	~ <u>A</u> ~ ≡		≣  ~ \$	~ % 🤊 🛛 🔢	Format as Table ~ Cell Styles ~		Delete 🛩	Sc Sc	ort & Find & ter ~ Select ~	Sensitiv		ns Analyz Data	ce Crea
				Clipboard A1	ر ~ × ] ا د	Font First Name	E3	Alignment		umber IS	Styles		Cells	E	diting	Sensitiv	ity Add-in	5	
Exce	el Export			A First Nam	B e 🔻 Last Name	C T Gender	Address	D	-	E Date of Birth 🔻	F	3 Н	1	J	к	L	м	Ν	0
				Effect Name           2         MARGARI           3		Cender MO Female		T, CHEVY CHASE		Date of Birth ▼ 1942-06-01									
				2															

Visit\_Details Encounter\_History About

24



Population Explorer Settings						
Default panel		•				
Default filter		~				
Default widget view						
Normal View		•				
Download size						
500						
Hide notification status management features:						
Enable notification auto load:						
DISCARD CHANGES	SAVE CHANGES	CLOSE				



## **Questions**?

CRISP Support support@crisphealth.org

Jeffery Bahen Jeffrey.Bahen@crisphealth.org

Kevin Phillip <u>kevin.phillip@crisphealth.org</u>